University of Pittsburgh Johnstown

Voluntary Accountability Report

Mission Statement

To offer a high quality educational experience, in a supportive living-learning environment, that is grounded in the liberal arts and sciences, that is current, and that is responsive both to our students' personal and professional needs and to our communities' needs.

Fall 2015 DATA

Student Characteristics

TOTAL NUMBER OF STUDENTS **2,816**

Gender (Total Students)

Women	1,268	45.5%
Men	1,548	55.0%

Race/Ethnicity (Total Students)

American Indian or Alaskan Native	3	0.1%
Asian	368	1.3%
Black or African American	98	3.5%
Hispanic or Latino	35	1.2%
International	51	1.8%
Native Hawaiian or Other Pacific Islander	1	0.1%
Race Unknown	75	2.7%
Two or More Races	56	2.0%
White	2,461	87.3%

Geographical Distribution (Degree-Seeking)

Pennsylvania	96%
Other U.S. States & Territories	2%
Other Countries	2%

Age (Degree-Seeking)

Average Age	20
Percent of Students Age 25 or Older	5%

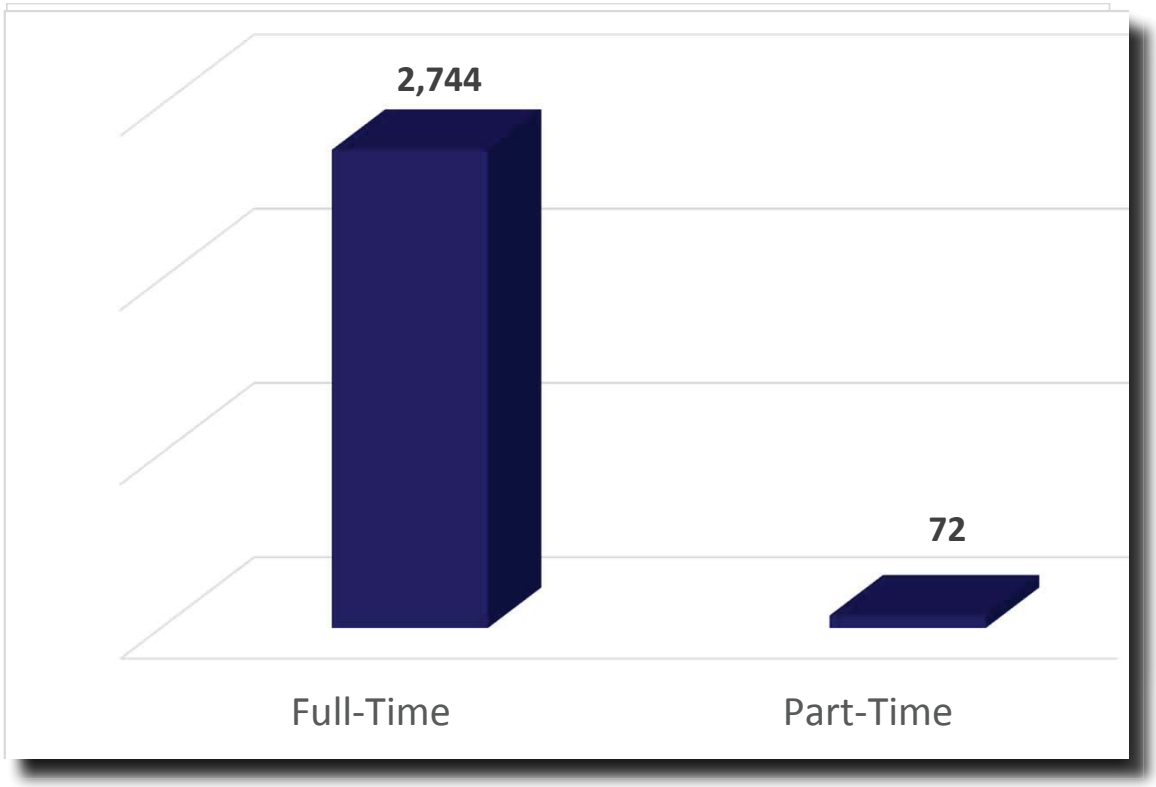

University of Pittsburgh Johnstown

Voluntary Accountability Report

FALL 2015 DATA

Undergraduate Admissions

The chart below shows the number of degree-seeking students who applied, were admitted, and enrolled as new freshman or transfer students.

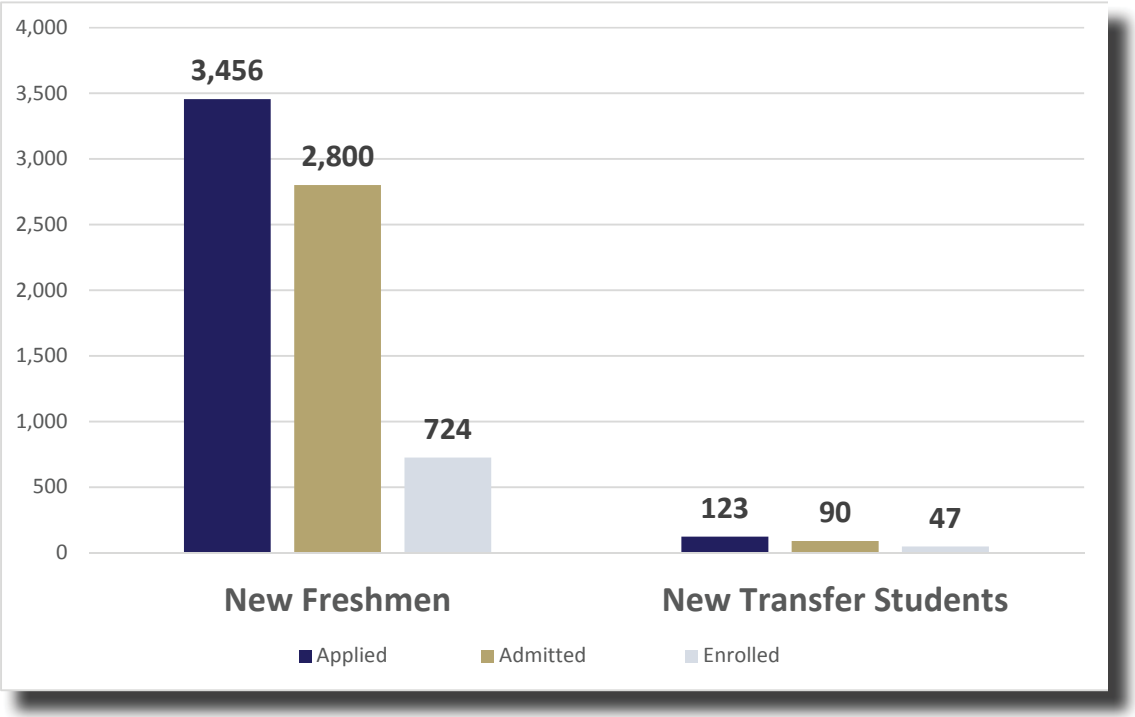

Academic Preparation of New Freshman

Middle 50% of Test Score Range	ACT	SAT
Composite	20-25	
Math	21-26	460-570
English	20-24	
Critical Reading		450-550

Percent in top 25% of HS Graduating Class	40%
Percent in top 50% of HS Graduating Class	72%
Average High School GPA (4-point scale)	3.45

New Freshman Admissions Info

Transfer Admissions Info

University of Pittsburgh Johnstown

Voluntary Accountability Report

Undergraduate Success & Progress

Baccalaureate-Seeking First Time, Full-Time Students Stating Fall 2009*

There were 782 full-time, first-time students entered as freshmen in Fall Term 2009.

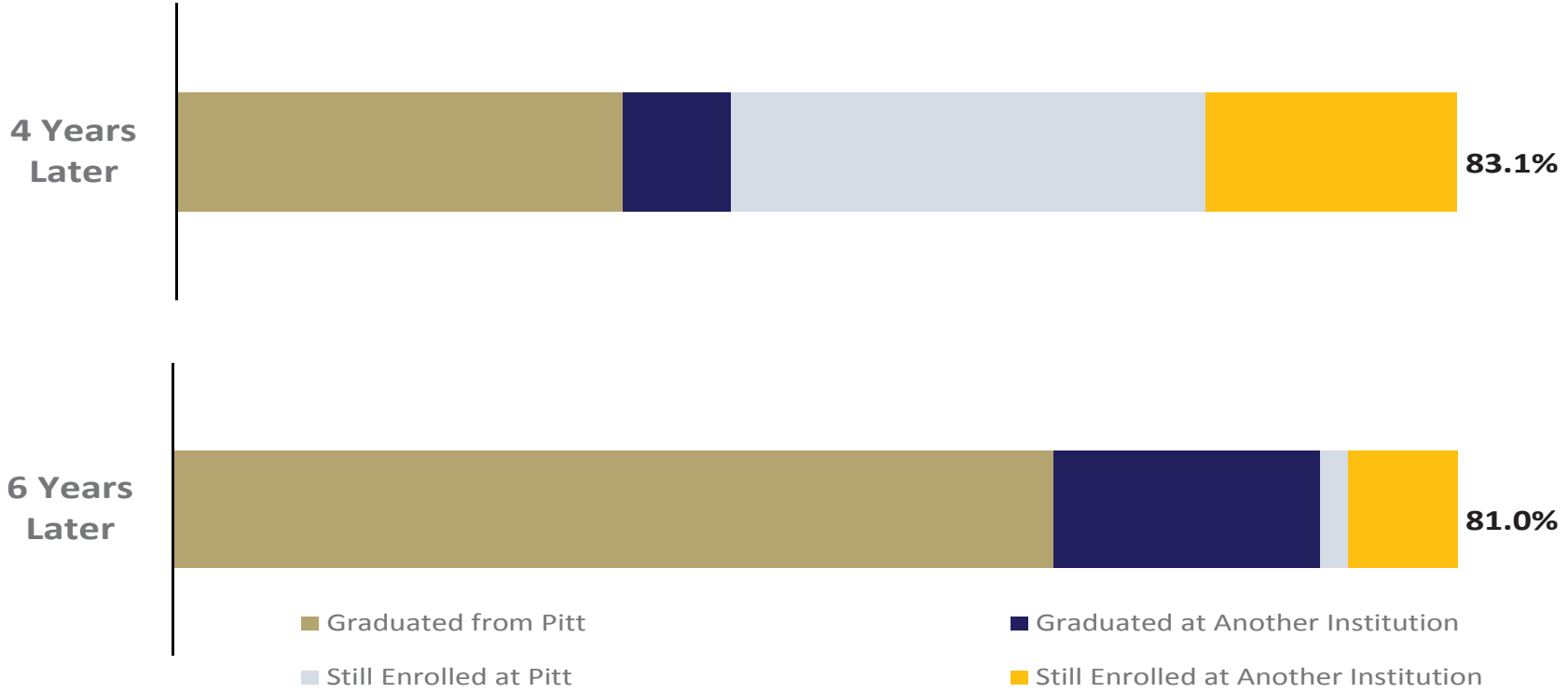

*The source data for the percetanges shown here is the National Student Clearinghouse (NSC). The NSC tracks enrollments over a twelve-month period. This contrasts with other data sources wherein rates are calculated and reported according to the fall term census data. Given this timeframe difference, the percetages shown here may vary from those shown in other presentations.

Retention of Fall 2014 First-Time, Full-time Freshmen

First-time full-time freshmen in Fall 2014 that returned for their second year (in Fall 2015): 82%

University of Pittsburgh Johnstown

Voluntary Accountability Report

FALL 2015 DATA

Cost of Attendance and Financial Aid

Typical Undergraduate Costs Per Year Without Financial Aid (Full-Time, In-State Students)

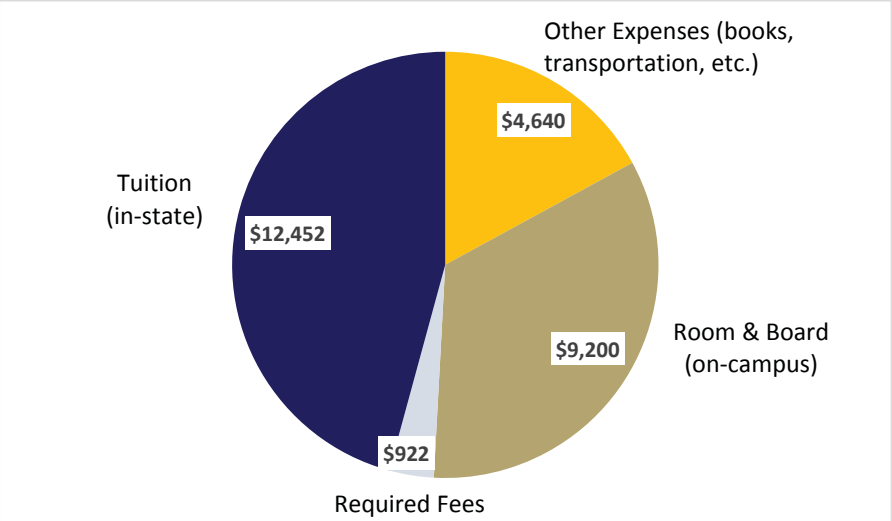

Total Typical Cost of Attendance: $27,214

Financial Aid Awarded to Undergraduates

Annual Need-Based Scholarships & Grants
57% of 2014-15 full time undergraduates received need-based grants or scholarships; the average award for the year was $6,431.

Annual Need-Based Loans
63% of 2014-15 full-time undergraduates received need-based work-study and/or loans (not including parent loans); the average loan for the year was $4,951.

Percent of 2014-15 First-Time Students Receiving Each Type of Financial Aid

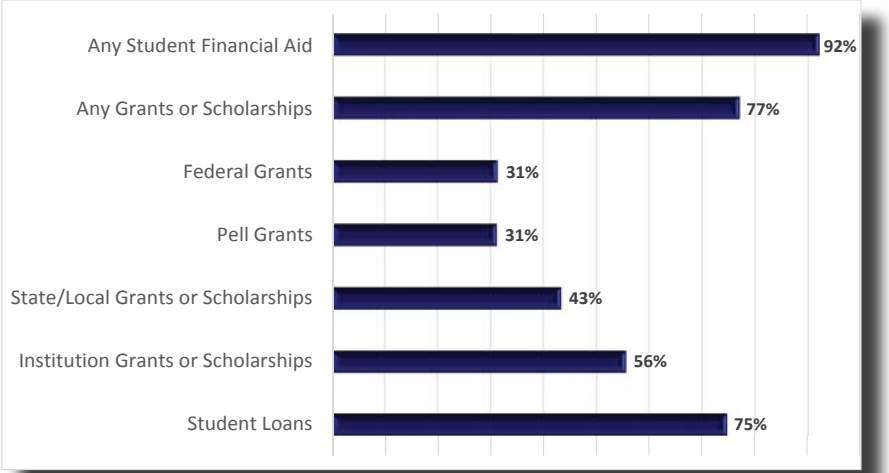

University of Pittsburgh Johnstown

Voluntary Accountability Report

FALL 2015 DATA

Study at Pitt-Johnstown

Classroom Environment

Students per faculty	20:1
Undergraduate classes less than 30 students	74%
Undergraduate classes less than 50 students	99%

Degrees awarded 2014-15

Associate's	23
Bachelor's	247
Certificate/diploma	10
Total	280

Faculty

Total Full-Time Faculty	137
% Women Faculty	58%
% Faculty from Minority Groups	14%
% Faculty with Highest Degree Doctorate	81%

Campus-based Housing

81% of new freshmen live on campus.
60% of all undergraduates live on campus.
More Information

Areas of Study with the Largest Number of Bachelor's Degrees Awarded

Business/Commerce, General	21%
Biology/Biological Sciences, General	11%
Psychology, General	9%
Civil Engineering Technology/Technician	8%
Rhetoric and Composition	6%
Computer Science	5%
Mechanical Engineering/Mechanical Technology/Technician	5%

More Information

Campus Safety

The safety and well-being of our campus community and guests are a top priority at the University of Pittsburgh at Johnstown. Pitt-Johnstown Campus Police provides protection to the campus 24 hours a day, 365 days a year. All Campus Police officers are certified through Pennsylvania Police Officers Education & Training Commission (MPOETC) and are armed at all times. In addition to protecting the campus community, officers enforce federal, state, and local laws, campus judicial code, and parking rules and regulations. More Information